Sister Nibedita Govt. General Degree College for Girls

Online second SEM fees payment process (Academic year 2019-20)

Step 1:

Open our college website: http://snggdcg.ac.in



Step 2:

Click on student login (lactated on top left corner of our website under important information)

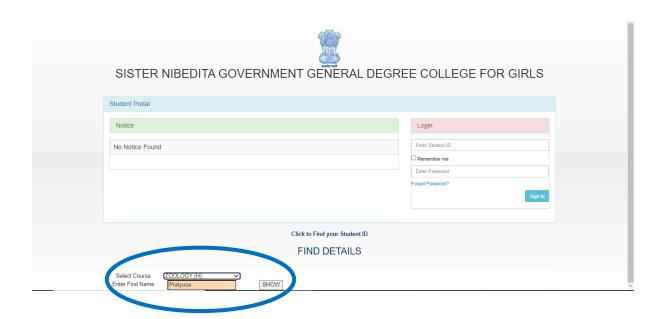
Student portal will open. You need to login using your ID and password.

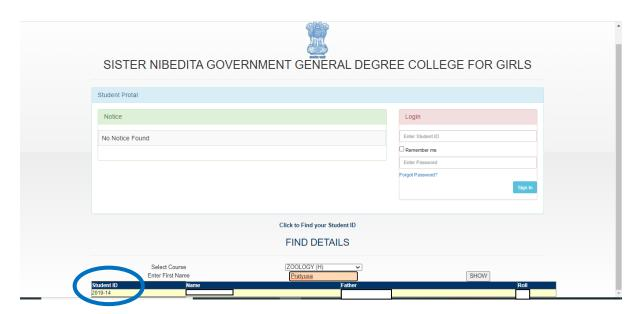
Notice No Notice Found Enter Student ID Remember me Enter Password Forgot Password? Sign In	Student Protal	
Remember me Enter Password Forget Password? Sign In		Login
	No Notice Found	Remember me Enter Password Forget Password?
TIND DETAILS	Click to Find your Student ID	

Don't know your ID and password? Don't worry. Here is a simple way to find your ID and password.

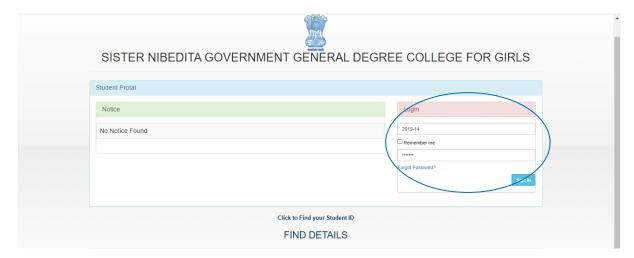
Step 3:

To find your unique student ID, select Course (Honours subject) and enter your first name (Do not enter your full name, only first name) and click show. Your details will be appeared. Carefully note it down.





Step 4: Enter your Student ID and Password, for the first time login, your student ID and Password are same. You can change it after login.



Step 5:

Your home page will appear. You can change the password now or latter. Click on Home button.



Step 6:

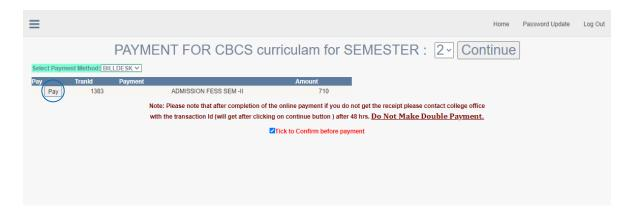
Your Home page dashboard will appear. Click on pay online



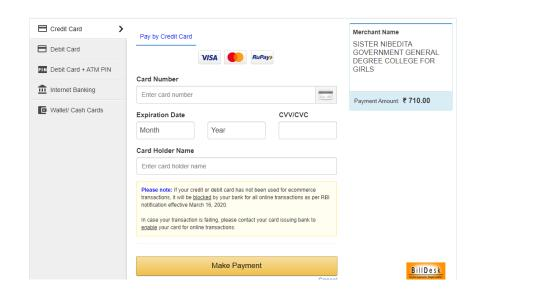
Step 7: Payment page will appear, select "PAYMENT FOR CBCS curriculum for SEMESTER" for semester 2 from drop down menu. tick to confirm before payment, click the continue button.



Step 8: New page will appear with your fees details: click on pay



Step 9: Pay using your favourite banking options.



Step 10: After successful payment, your semester admission receipt will be automatically generated.

Note: Please note that after completion of the online payment if you do not get the receipt please contact convener, student section by email to bpakhira@snggdcg.ac.in, with the transaction Id after 48 hrs of payment. Do Not Make Double Payment.